


New fabrication method brings single-crystal perovskite devices closer to viability

July 29 2020



A single-crystalline perovskite thin film during the transfer process. Credit: Yusheng Lei

Nanoengineers at UC San Diego developed a new method to fabricate



perovskites as single-crystal thin films, which are more efficient for use in solar cells and optical devices than the current state-of-the-art polycrystalline forms of the material.


Their <u>fabrication method</u>—which uses standard semiconductor fabrication processes—results in flexible single-crystal perovskite films with controlled area, thickness, and composition. These single-crystal films showed fewer defects, greater efficiency, and enhanced stability than their polycrystalline counterparts, which could lead to the use of perovskites in solar cells, LEDs, and photodetectors.

Researchers in Professor Sheng Xu's Jacobs School of Engineering nanoengineering lab published their findings on July 29 in *Nature*.

"Our goal was to overcome the challenges in realizing single-crystal perovskite devices", said Yusheng Lei, a nanoengineering graduate student and first author of the paper. "Our method is the first that can precisely control the growth and fabrication of single-crystal devices with high efficiency. The method doesn't require fancy equipment or techniques—the whole process is based on traditional semiconductor fabrication, further indicating its compatibility with existing industrial procedures."

Perovskites are a class of semiconductor materials with a specific crystalline structure that demonstrate intriguing electronic and optoelectronic properties, which make perovskites appealing for use in devices that channel, detect, or are controlled by light—solar cells, optical fiber for communication, or LED-based devices, for example.





Graded single crystal perovskites. Credit: Yusheng Lei

"Currently, almost all perovskite fabrication approaches are focused on polycrystalline structures since they're easier to produce, though their properties and stability are less outstanding than single-crystal structures", said Yimu Chen, a nanoengineering graduate student and cofirst author of the paper.

Controlling the form and composition of single-crystal perovskites during fabrication has been difficult. The method invented in Xu's lab was able to overcome this roadblock by taking advantage of existing semiconductor fabrication processes including lithography.

"Modern electronics such as your cell phone, computers, and satellites are based on single-crystal thin films of materials such as silicon, gallium




nitride, and gallium arsenide," said Xu. "Single crystals have less defects, and therefore better electronic transport performance, than polycrystals. These materials have to be in thin films for integration with other components of the device, and that integration process should be scalable, low cost, and ideally compatible with the existing industrial standards. That had been a challenge with perovskites."

In 2018, Xu's team was the first to successfully integrate perovskites into the industrial standard lithography process; a challenge, since lithography involves water, which perovskites are sensitive to. They got around this issue by adding a polymer protection layer to the perovskites followed by dry etching of the protection layer during fabrication. In this new research, the engineers developed a way to control the growth of the perovskites at the single crystal level by designing a lithography mask pattern that allows control in both lateral and vertical dimensions.

In their fabrication process, the researchers use lithography to etch a mask pattern on a substrate of hybrid perovskite bulk crystal. The design of the mask provides a visible process to control the growth of the ultrathin crystal film formation. This single-crystal layer is then peeled off the bulk crystal substrate, and transferred to an arbitrary substrate while maintaining its form and adhesion to the substrate. A lead-tin mixture with gradually changing composition is applied to the growth solution, creating a continuously graded electronic bandgap of the single-crystal thin film.





Single-crystal perovskite films could enable more efficient flexible solar cells such as the one pictured here. Credit: Yusheng Lei

The perovskite resides at the neutral mechanical plane sandwiched between two layers of materials, allowing the thin film to bend. This flexibility allows the single-crystal film to be incorporated into highefficient flexible thin film <u>solar cells</u>, and into wearable devices, contributing toward the goal of battery-free wireless control.

Their method allows researchers to fabricate single-crystal thin <u>films</u> up to 5.5 cm by 5.5 cm squares, while having control over the thickness of the single-crystal <u>perovskite</u>—ranging from 600 nanometers to 100 microns—as well as the composition gradient in the thickness direction.

"Further simplifying the fabrication process and improving the transfer



yield are urgent issues we're working on," said Xu. "Alternatively, if we can replace the pattern mask with functional carrier transport layers to avoid the transfer step, the whole <u>fabrication</u> yield can be largely improved."

Instead of working to find chemical agents to stabilize the use of polycrystalline perovskites, this study demonstrates that it's possible to make stable and efficient single-crystal devices using standard nanofabrication procedures and materials. Xu's team hopes to further scale this method to realize the commercial potential of perovskites.

More information: A fabrication process for flexible single-crystal perovskite devices, *Nature* (2020). DOI: 10.1038/s41586-020-2526-z, www.nature.com/articles/s41586-020-2526-z

Provided by University of California - San Diego

Citation: New fabrication method brings single-crystal perovskite devices closer to viability (2020, July 29) retrieved 26 April 2024 from <u>https://phys.org/news/2020-07-fabrication-method-single-crystal-perovskite-devices.html</u>

This document is subject to copyright. Apart from any fair dealing for the purpose of private study or research, no part may be reproduced without the written permission. The content is provided for information purposes only.