

Closing in on matter-antimatter asymmetry: T2K results restrict possible values of neutrino CP phase

April 15 2020

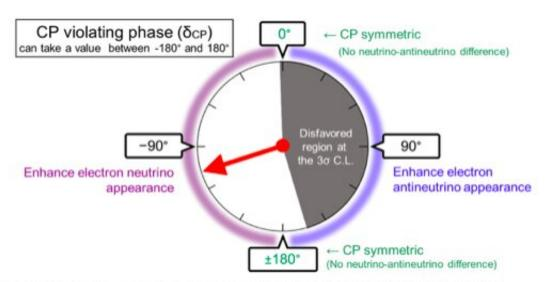


Fig.1 The arrow indicates the value most compatible with the data. The gray region is disfavored at 99.7% (3σ) confidence level. Nearly half of the possible values are excluded.

The arrow indicates the value most compatible with the data. The gray region is disfavored at 99.7% confidence level. Nearly half of the possible values are excluded. Credit: The T2K Collaboration

The T2K Collaboration has published new results showing the strongest constraint yet on the parameter that governs the breaking of the symmetry between matter and antimatter in neutrino oscillations. Using



beams of muon neutrinos and muon antineutrinos, T2K has studied how these particles and antiparticles transition into electron neutrinos and electron antineutrinos, respectively. The parameter governing the matter/antimatter symmetry breaking in neutrino oscillation, called δ_{cp} phase, can take a value from -180° to 180°. For the first time, T2K has disfavored almost half of the possible values at the 99.7% (3 σ) confidence level, and is starting to reveal a basic property of neutrinos that has not been measured until now. This is an important step on the way to knowing whether or not neutrinos and antineutrinos behave differently. These results, using data collected through 2018, have been published in the multidisciplinary scientific journal, *Nature* on April 16.

For most phenomena, the laws of physics provide a symmetric description of the behavior of matter and antimatter. However, this symmetry does not hold universally. The effect of the asymmetry between matter and antimatter is most apparent in the observation of the universe, which is composed of matter with little antimatter. It is considered that equal amounts of matter and antimatter were created at the beginning of the universe. Then, for the universe to evolve to a state where matter dominates over antimatter, a necessary condition is the violation of the so-called Charge-Parity (CP) symmetry. Until now, CP symmetry violation has only been observed in the physics of subatomic particles called quarks, but the magnitude of the CP symmetry violation is not large enough to explain the observed dominance of matter over antimatter in the universe. T2K is now searching for a new source of CP symmetry violation in neutrino oscillations that would manifest as a difference in the measured oscillation probability for <u>neutrinos</u> and antineutrinos.

The T2K experiment uses a beam consisting primarily of <u>muon</u> <u>neutrinos</u> or muon antineutrinos created using the proton beam from the Japan Proton Accelerator Research Complex (J-PARC) located in Tokai village on the east coast of Japan. A small fraction of the neutrinos (or



antineutrinos) are detected 295 km away at the Super-Kamiokande detector, located under a mountain in Kamioka, near the west coast of Japan. As the muon neutrinos and muon antineutrinos traverse the distance from Tokai to Kamioka (hence the name T2K), a fraction will oscillate or change flavor into <u>electron neutrinos</u> or electron antineutrinos respectively. The electron neutrinos and electron antineutrinos are identified in the Super-Kamiokande detector by the rings of Cherenkov light that they produce (shown below). While Super-Kamiokande cannot identify each event as a neutrino or antineutrino interaction, T2K is able to study the neutrino and antineutrino mode or antineutrino mode.

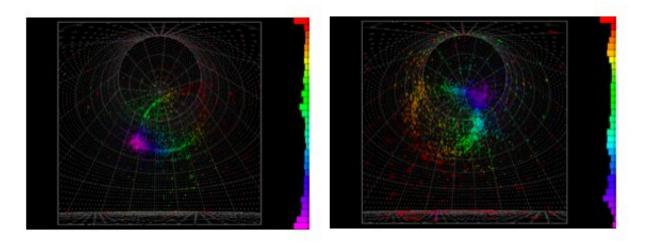


Fig.2 Event displays of candidate electron neutrino (left) and electron antineutrino (right) events observed in Super-K from the T2K neutrino beam. When an electron neutrino or antineutrino interacts with water, an electron or positron is produced. They emit a faint ring pattern light, which is detected by about 11,000 photo-sensors. The color in the displays represents the photon detection timing.

Event displays of candidate electron neutrino (left) and electron antineutrino (right) events observed in Super-K from the T2K neutrino beam. Credit: The T2K Collaboration



T2K released a result analysing data with 1.49×10^{21} and 1.64×10^{21} protons from the accelerator for neutrino beam mode and antineutrino beam mode respectively. If the parameter δ_{cp} equals 0° or 180°, the neutrinos and antineutrinos will change their types (from muon to electron) in the same way during oscillation. The δ_{cp} parameter may have a value that enhances the oscillations of neutrinos or antineutrinos, breaking CP symmetry. However, the observation of neutrinos is already enhanced in the T2K experiment by the fact that the detectors and beam line components are made out of matter and not antimatter. To separate the effect of δ_{cp} from known beam line and interaction effects, the T2K analysis includes corrections based on data from magnetized near detectors (ND280) placed 280m from the target. T2K observed 90 electron neutrino candidates and 15 electron antineutrino candidates. T2K expects to observe 82 electron neutrino events compared to 17 electron antineutrino events for maximal neutrino enhancement (δ_{cp} $=-90^{\circ}$) and 56 electron neutrino events compared to 22 electron antineutrino events for maximal <u>antineutrino</u> enhancement (δ_{cp} =+90°). The observed number of events as a function of the reconstructed neutrino energy is shown below. The T2K data is most compatible with a value close to δ_{cp} =-90° that significantly enhances the oscillation probability of neutrinos in the T2K experiment. Using this data, T2K evaluates confidence intervals for the parameter δ_{cp} . The disfavored region at the 3σ (99.7%) confidence level is 2° to 165°. This result represents the strongest constraint on δ_{cp} to date. The values of 0° and 180º are disfavored at 95% confidence level, which was the case in T2K's previous release in 2017, indicating that CP symmetry may be violated in neutrino oscillations.



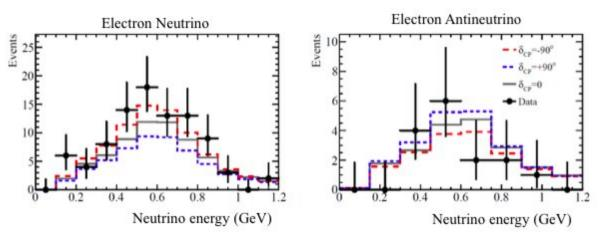



Fig.3 The observed electron neutrino (left) and electron antineutrino (right) candidate events with predictions for maximal neutrino enhancement (red, long dash) and maximum antineutrino enhancement (blue, short dash).

	Observed	Expectation	
		$\delta_{CP} = -90^{\circ}$	$\delta_{CP} = +90^{\circ}$
Electron neutrino	90	82	56
Electron antineutrino	15	17	22

Table The observed number of electron neutrino and electron antineutrino candidate events with expectations for maximal neutrino enhancement (δ_{cp} =-90°) and maximum antineutrino enhancement (δ_{cp} =+90°).

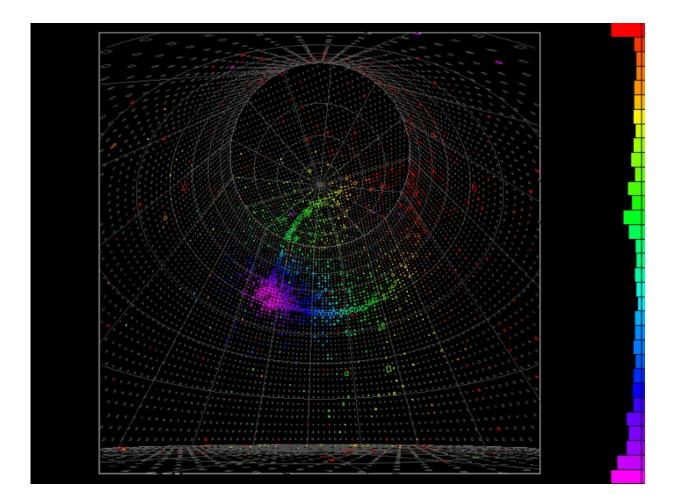
The observed electron neutrino (left) and electron antineutrino (right) candidate events with predictions for maximal neutrino enhancement (red, long dash) and maximum antineutrino enhancement (blue, short dash). Credit: The T2K Collaboration





Kamioka Observatory, ICRR (Institute for Cosmic Ray Research), The University of Tokyo. Credit: Kamioka Observatory, ICRR (Institute for Cosmic Ray Research), The University of Tokyo





Event display for a candidate electron neutrino. Credit: T2K

While this result shows a strong preference for enhancement of the neutrino rate in T2K, it is not yet clear if CP symmetry is violated or not. To further improve the experimental sensitivity to a potential CP symmetry violating effect, the T2K Collaboration will upgrade the near detector suite to reduce systematic uncertainties and accumulate more data, and J-PARC will increase the beam intensity by upgrading the accelerator and beamline.

More information: Constraint on the matter-antimatter symmetry-



violating phase in neutrino oscillations, <u>DOI:</u> <u>10.1038/s41586-020-2177-0</u>, <u>nature.com/articles/s41586-020-2177-0</u>

Provided by Stony Brook University

Citation: Closing in on matter-antimatter asymmetry: T2K results restrict possible values of neutrino CP phase (2020, April 15) retrieved 24 April 2024 from <u>https://phys.org/news/2020-04-matter-antimatter-asymmetry-t2k-results-restrict.html</u>

This document is subject to copyright. Apart from any fair dealing for the purpose of private study or research, no part may be reproduced without the written permission. The content is provided for information purposes only.